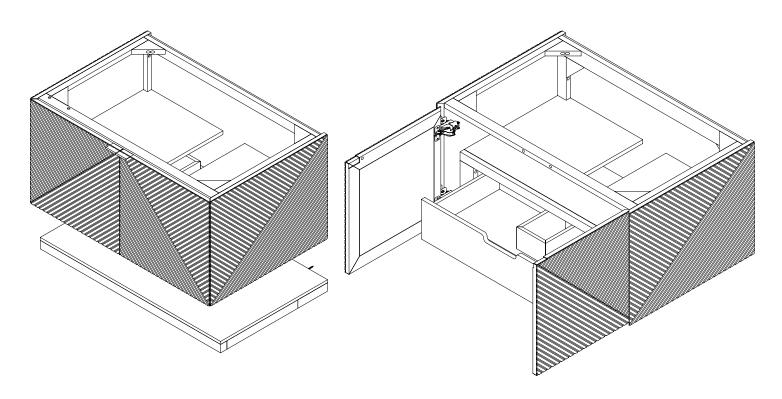


D200-V36-CSN



Details and Features

Solids: Poplar Veneers: Acacia Panels: Marine MDF

Installation Type: Wall Mount

Number of Doors: 2

Number of Drawers: 1 (internal) Shelves: 1 (fixed) (internal)

Shelves: 1 floating Assembly Required: No

Drawer Boxes: Acacia veneers over Marine MDF

English Dovetail joinery

Aluminum Laminate Drawer Liners Hardware Finish: Champagne Brass Full Extension, Soft Close Glides European Soft Close Hinges

Vanity Top: Optional 3cm Tops available

Number of Basins: 1

(included with optional countertop purchase)

Dimensions

Cabinet Width: 35-13/16" (910mm) Cabinet Depth: 23-7/26" (594.6 mm)

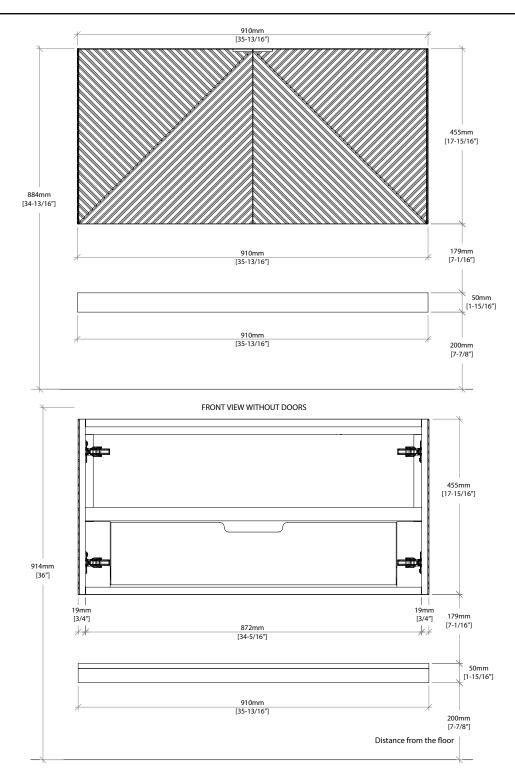
Height: 17-15/16" (455) Rough-In: 23-1/8" (587mm)

Requires a compact, bottle-style trap

Shelf Width: 35-13/16" (910mm) Shelf Depth: 21-1/4" (540mm) Shelf Height: 1-15/16" (50mm)



D200-V36-CSN

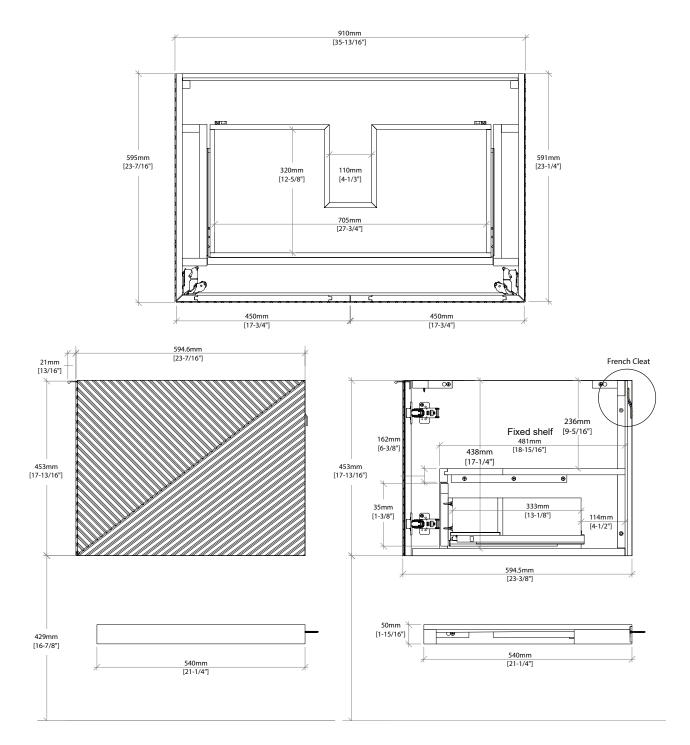


All dimensions and specifications are nominal and may vary. Use actual products for accuracy in critical situations.

Diagrams are of cabinets only – James Martin Optional Countertops and sinks are not shown.



D200-V36-CSN



All dimensions and specifications are nominal and may vary. Use actual products for accuracy in critical situations.

Diagrams are of cabinets only – James Martin Optional Countertops and sinks are not shown.



D200-V36-CSN

